triptoo

SD/4N DODDHAM KEDARNATH BADARINATH

& KEDARNATH

"Explore the Sacred Char Dham Yatra"

PTOO PRESEM

Journey with Triptootourism to seek divine peace and the blessings of the gods in the heart of the Himalayas!

- INCLUDES :-SIGHT VISITING
- Kedarnath Route
- 🛓 Guptkashi Vishwanath Temple & Ardhnarishwar Temple
- C Sonprayag Holy confluence of rivers
- 😤 Gaurikund Hot water spring & temple of Goddess Parvati
- 🚵 Chorabari Tal (Gandhi Sarovar) A serene glacial lake
- Badrinath Route
- C Pandukeshwar Yog Dhyan Badri Temple
- 🌌 Vasudhara Falls Stunning waterfall near Mana village
- 🗥 Mana Village Last Indian village before the Tibet border
- Bhimpul Mythological bridge built by Bhima from the Mahabharata
- 🛓 Tapt Kund Natural hot water spring near Badrinath

Haridwar - Guptkashi - Kedarnath - Badrinath - Rudraprayag - Haridwar

BOOK NOW: <u>www.triptoo.co.in</u>

--- 9 BADRINATH

KEDARNATH

6D/5N

Do Dham Yatra – A Sacred Pilgrimage

TRIPTOO PRESENT

ATT: Tart

Do Dham Yatra refers to the pilgrimage to two of the four Char Dham shrines in Uttarakhand:

- 1 Kedarnath Dedicated to Lord Shiva, located at 3,583 meters in the Garhwal Himalayas.
- 2 Badrinath Dedicated to Lord Vishnu, situated at 3,300 meters near the Alaknanda River.
- Best Time to Visit
- May to October (Avoid monsoon due to landslides)
- How to Reach
- 🔹 🚓 By Road: Connected via Rishikesh, Haridwar & Dehradun
- 🚂 By Train: Nearest station Haridwar (for Badrinath) & Rishikesh (for Kedarnath)
- 🛷 By Air: Nearest airport Jolly Grant, Dehradun
- Trekking & Travel
- k Kedarnath Trek 16 km from Gaurikund
- 🚍 Badrinath Accessible by road
- Spiritual Significance
- Kedarnath One of the 12 Jyotirlingas, believed to be built by the Pandavas
- A Badrinath Part of both Char Dham & Chota Char Dham, founded by Adi Shankaracharya

BOOK NOW: www.triptoo.co.in

---- 9 BADRINATH

Short Itinerary of Do Dham Yatra (Kedarnath & Badrinath)

Do Dham Yatra – A Divine Journey 🚼 🚵

- A Day 1: Haridwar to Guptkashi Scenic Drive through the Himalayas
- May 2: Guptkashi to Kedarnath Soulful Trek to Lord Shiva's Abode
- Solution Day 3: Kedarnath to Guptkashi Morning Darshan & Return Journey
- Day 4: Guptkashi to Badrinath A Spiritual Drive to Vishnu's Land
- Day 5: Badrinath to Rudraprayag/Srinagar– Seek Blessings & Explore Beauty
- Day 6: Rudraprayag to Delhi Return with Divine Memories

Day 01: Haridwar/Rishikesh to Sonprayag/guptkashi/phata/Sirsi Night Stay in a Hotel



- Our Teams will pick up trekkers at Haridwar or Rishikesh morning 6:30 am and then they will be taken to Sonprayag Check in to respective hotels and rest for the night.
- Sonprayag Check-in:
- Upon reaching Sonprayag/guptkashi/sirsi/phata, trekkers will check into their respective hotels or accommodations.
- Sonprayag/guptkashi/sirsi/phata serves as the base camp for the trek to Kedarnath, located around 5 kilometers from Gaurikund.
- The village is situated at the confluence of the Mandakini and Basuki rivers, surrounded by lush greenery and towering peaks.
- After check-in, trekkers can relax and unwind, enjoying the tranquility of the Himalayan surroundings.



Day 2-After breakfast Trek to Kedarnath Temple via trek 16 km (8/9 hours) overnight stay Camp/Hotel




- Route:
- The trek from Sonprayag to Kedarnath Temple covers a distance of approximately 16 kilometers.
- The trail follows a well-marked path that ascends gradually through the picturesque Mandakini Valley.
- Trekkers start from Sonprayag and proceed towards Gaurikund, which serves as the base camp for the Kedarnath trek.
- From Gaurikund, the trail continues along the Mandakini River, passing through lush forests, rocky terrain, and scenic meadows.
- Along the way, trekkers will encounter various landmarks such as Rambara, where they can take a short break and refresh themselves.
- The final stretch of the trek involves a steep ascent to reach Kedarnath Temple, situated at an altitude of approximately 3,583 meters (11,755 feet) above sea level.
- Upon reaching Kedarnath, trekkers can choose to stay overnight in camps or hotels available near the temple premises.

BOOK NOW: <u>www.triptoo.co.in</u>



Day 03- After attending the morning 'Aarti' teams will prepare for their return. Trek from Kedarnath to Sonprayag on the same day.



- Morning Aarti:
- Start the day by attending the morning "Aarti" (ritual prayers) at the Kedarnath Temple.
- After the morning Aarti, trekkers will begin their return journey from .
- The descent usually takes around 6-7 hours, depending on individual walking speed and trail conditions.
- Best Point near Kedarnath Temple for View:
- One of the best points near Kedarnath Temple for a panoramic view of the surroundings is the Bhairav Temple.
- The Bhairav Temple is located a short distance from Kedarnath Temple, offering stunning vistas of the Kedarnath Valley and surrounding peaks.



Day 04- Drive from Sonprayag to Rudraprayag via Pandukeshwar and Badrinath



- Drive from Sonprayag to Rudraprayag via Pandukeshwar and Badrinath
- After completing the trek from Kedarnath to Sonprayag, trekkers will regroup and prepare for the next leg of the journey.
- Teams will board vehicles for a scenic drive from Sonprayag to Rudraprayag.
- En route, trekkers will have the opportunity to visit Pandukeshwar, a small village known for its historical significance and ancient temple dedicated to Lord Yogadhyan Badri.
- Pandukeshwar is believed to be the place where the Pandavas meditated after the Kurukshetra war.
- From Pandukeshwar, the journey continues towards Badrinath, one of the holiest Hindu pilgrimage sites.
- Upon reaching Badrinath, trekkers will check into their hotel accommodation and rest for the night.
- Overnight stay in Badrinath offers the opportunity to relax, enjoy the serene surroundings, and prepare for the darshan (worship) at Badrinath Temple the next day.

BOOK NOW: <u>www.triptoo.co.in</u>



Day 05- Explore Badrinath Dham and Mana the last village and Vyas Guffa and Bhimpool then back to Joshimath/rudraprayag overnight stay.



Exploration Itinerary:

• Badrinath Dham:

Begin the day with a visit to the sacred Badrinath Temple, one of the Char Dham pilgrimage

sites dedicated to Lord Vishnu.

- Attend the morning puja (worship) and seek blessings from the deity.
- Explore the temple complex, which features intricate architecture, sculptures, and religious artifacts.
- Take time to soak in the spiritual ambiance and marvel at the breathtaking surroundings.
- Mana Village:Explore the village, known for its traditional wooden houses, local culture, and handicrafts.
- Visit the Vyas Gufa (cave), believed to be the place where Sage Vyas composed the Mahabharata, one of the major Hindu epics.
- Bhimpul: Take a short trek to Bhimpul, a legendary bridge across the Saraswati River, believed to have been built by Bhima, one of the Pandava brothers.
- Enjoy the serene surroundings and immerse yourself in the mythological stories associated with these sites.
- Return to rudraprayag/srinager/joshimath :
- After exploring Badrinath, Mana Village, Vyas Gufa, and Bhimpul, start your return journey
- Overnight stay in the the suitable location allows you to rest and prepare for further travel or activities the next day.

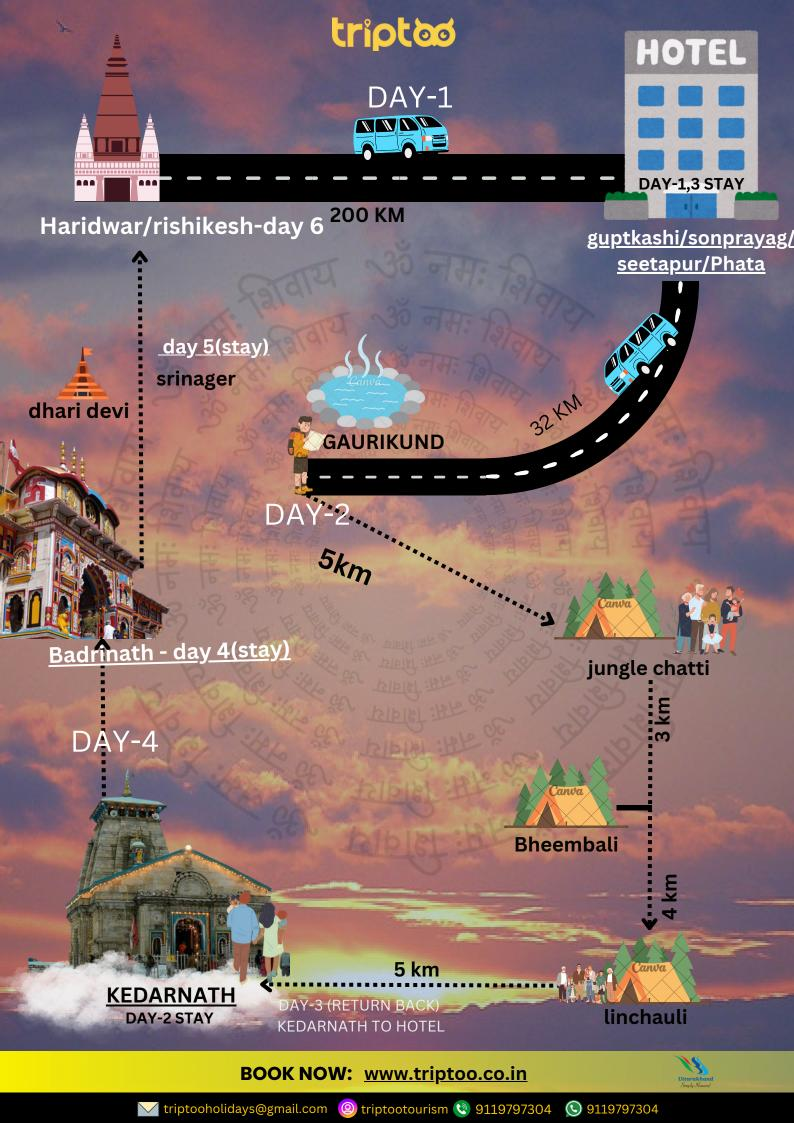


Day 06- Driver from Joshimath/rudraprayag to Rishikesh/Haridwar and Our service end here in evening



- Route:
- Along the way, you may pass through charming mountain towns and villages, providing glimpses of local life and culture.
- The drive typically takes around 6-10 hours, depending on road conditions, traffic, and weather.
- Views:
- Throughout the journey, you'll be treated to breathtaking views of the Himalayan peaks, including Nanda Devi, Trishul, and Neelkanth.
- The road offers panoramic vistas of the Alaknanda and Ganga rivers, which are considered sacred by Hindus.
- You'll pass by scenic spots such as Devprayag, the confluence of the Alaknanda and Bhagirathi rivers, where the Ganges River is formed.
- The route also passes through lush forests, terraced fields, and cascading waterfalls, adding to the beauty of the landscape.
- End of Service:
- Arrive in Rishikesh or Haridwar by evening, where your service with the trekking company concludes.
- Depending on your travel plans, you may choose to stay overnight in Rishikesh or Haridwar or continue your journey to other destinations.
- Rishikesh and Haridwar offer a range of accommodation options, restaurants, and attractions for visitors to explore.
- You can spend the evening relaxing by the Ganges River, attending the Ganga Aarti ceremony, or exploring the local markets before concluding your journey.





triptoo GUPTKASHI/SONPRAYAG - rooms

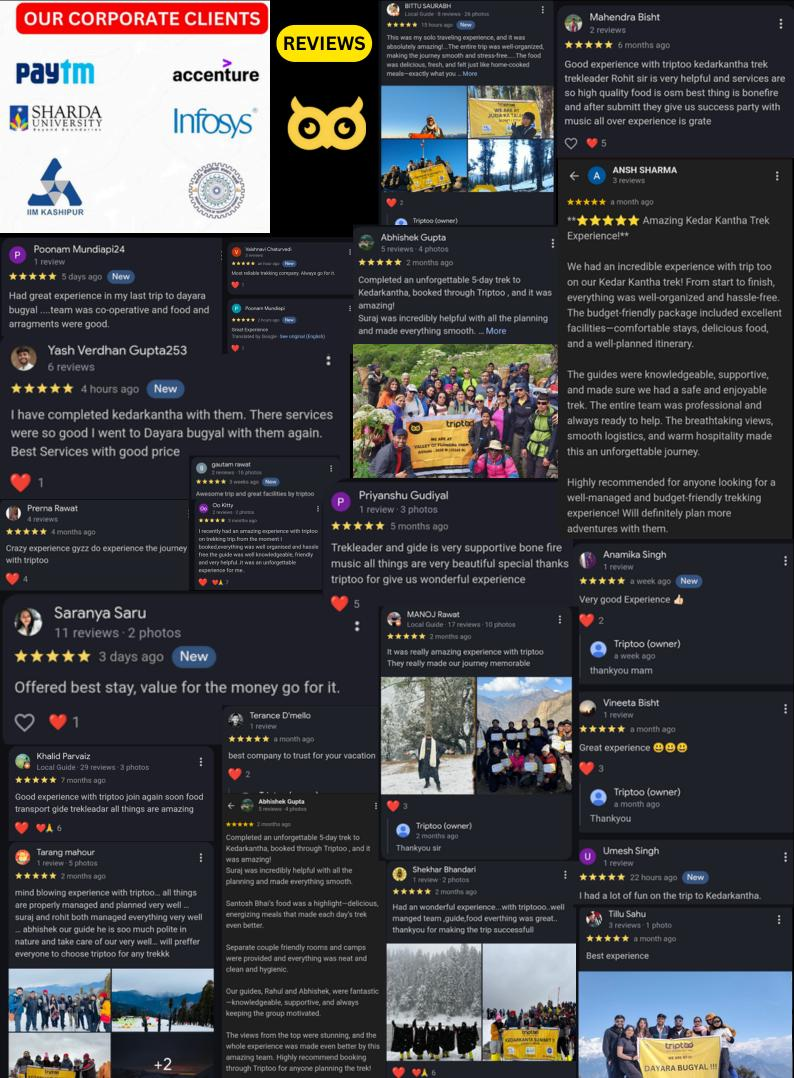


BADRINATH - ROOMS



KEDARNATH TOP - ROOMS





Abhishek and whole triptoo team for making this such a memorable adventure!

61 4

Triptoo (owner)



I000+ Travelers Join Us Every Year!
One of India's Most Trusted Trekking & Adventure Companies!



One of India's Most Trusted Trekking & Adventure Companies!



"Looking for hassle-free flight arrangements? 🛪 Triptoo has got you covered! 🌮 Book your seamless air travel with us today!"



CHEAPEST AIR TICKETS

***FOR ALL OUR FLIGHTS**

SEAT RESERVATION

MORE INFORMATION : CALL/WHATSAPP :-9119797304 TRIPTOO.CO.IN